

Warm Up Activity... Optical Illusion Art

- Draw around your hand
- Draw a line up to your hand outline
- Take your line up, along and down the other side
- Repeat your line with lots of other lines
- Use bright colours
- Make a pattern if you like
- If this is a bit hard, try with a pencil first
- Draw around the pencil
- Take your line up to and then over your pencil outline
- Repeat



Research Page


- Artists name
- Art movement
- Facts
- Your version of the art
- Your thoughts about the art
- Practice bubble writing
- Choose bright colours

8LS, this is your artist for this term, he's brilliant!...



Jasper Johns '0 through 9'


- Explore this idea
- Write letters, or numbers, on top of each other
- This makes shapes and patterns
- It looks abstract
- But it's not!
- This painting says
- 'HENRY MAX' (the name of my eldest son)
- Now you have a go....





Things you love

- Make a page about something you love
- Make it colourful
- A celebration
- Practice your bubble writing!



Watch Grayson Perry's Art programme on Mondays at 8pm It's brilliant!

Inspirational Words from Ms Rattley

- Made into a spiral with a bee in the middle.
- Words do not have to be written in straight lines, be creative

5 Minute Portraits


- Draw your face in 5 minutes
- Then have another go
- And another
- And another
- Try a single line sketch
- Keep your pencil on the page





Portrait Single line drawing Collage

- Draw a face, keep your pen on the paper
- Magazine
- collage
- Scissors
- Pritt stick glue
- Felt tip pen
- Make your portrait as colourful and crazy as you like



Self Portrait Collage

- Scissors
- Magazines
- Felt tip pens
- Pritt Stick glue
- Make a picture that describes your life at the moment
- Have fun!